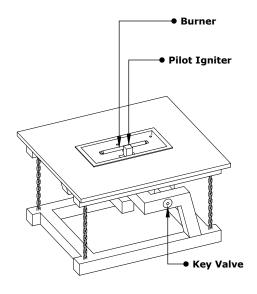
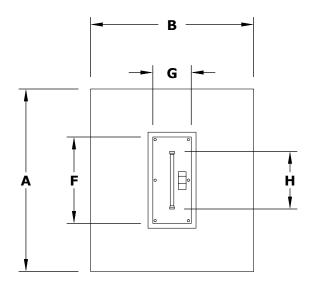
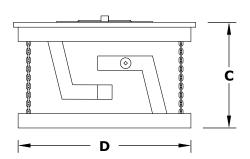
NEWTON FIRE TABLE - CHAIN SUPPORT



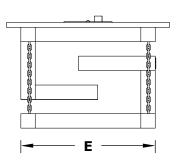




ISOMETRIC VIEW



TOP VIEW



RIGHT SIDE VIEW

FRONT SIDE VIEW

PART NUMBER	A	В	С	D	E	F	G	н	вти
OPT-NWT238	38"	34"	22"	36"	28"	18"	8"	12"	25,000
OPT-NWT252	52"	34"	22"	48"	28"	24"	8"	18"	35,000
OPT-NWT266	66"	34"	22"	60"	28"	36"	8"	24"	50,000

Fire Pit Material: Steel

Pan Material: 304 Stainless Steel Burner Material: 304 Stainless Steel

Standard 2" Flange on all pans Standard 2" Depth on all pans

110V ELECTRONIC IGNITION ANSI Z21.97-(2017) / CSA 2.41-(2017)



Match Lit Unit Includes: Pan, Burner, Gas Orifice, Gas Hoses, Key Valve, Key, 110v Ignition Unit Includes: Pan, Burner, Gas Orifice, Gas Hoses, Key Valve, Key, Plug & Play Electronic Valve, Pilot Igniter.